How to Opt-In for Total Pandemic Protection?

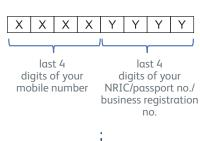
Option 1: SMS & Microsite



You will receive an SMS with a link. Click on the URL to begin your opt-in process



At the landing page, you are required to key in your PIN which consists of:





The following page allows you to view or download a PDF copy of your notification letter.
Click the "Click to Proceed" button for the next step



Key in your password and click on the submit button to get protected

Option 2: Physical Submission**

Physically send in the reply slip to your nearest branch counter

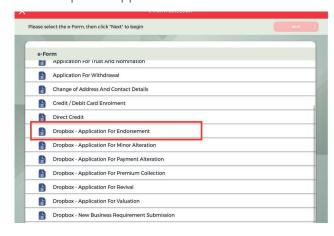


Option 3 : PRUServe Plus (Drop Box)**

Contact your Wealth Planner should you decide to opt-in. Your Wealth Planner will submit the reply slip via PRUServe Plus (Drop Box) under "Dropbox—Application for Endorsement."

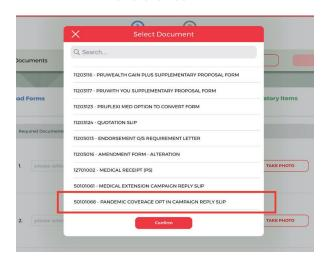


Wealth Planner to choose the e-Form titled "Dropbox - Application For Endorsement**"





Wealth Planner to select the document "50101066 - PANDEMIC COVERAGE OPT-IN CAMPAIGN REPLY SLIP" and click Confirm



Option 4 : Call in



Reach out to our friendly customer service representative for step-by-step guidance on the opt-in process.

IMPORTANT!
Proceed to opt-in before 31 October 2022